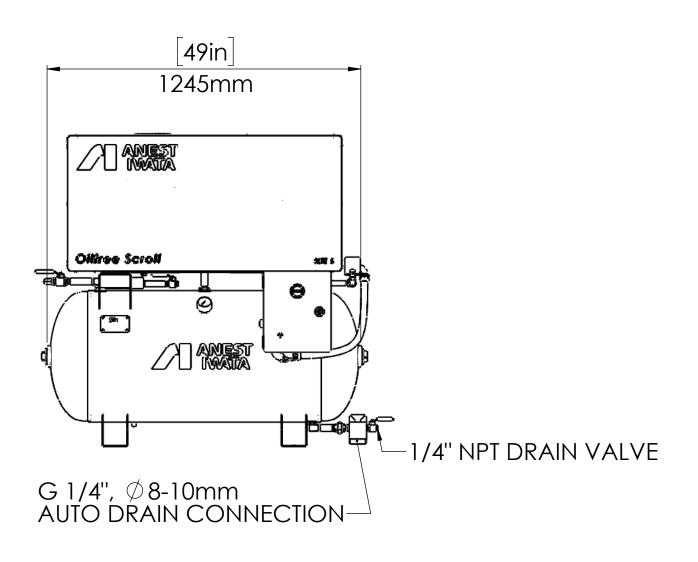
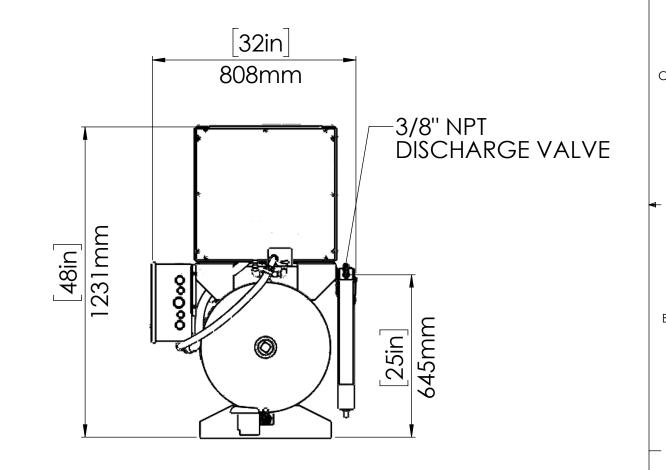
00000

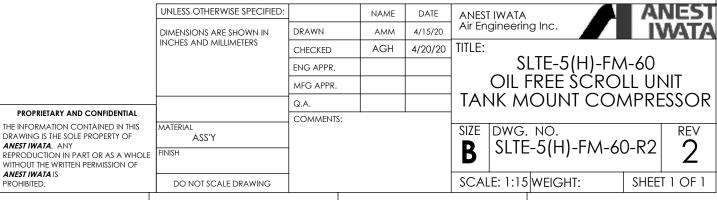
SLTE-5-FM-60	SLTE-5H-FM-60
5	5
85-115	115-145
13.4	10.9
MULTIPLE UNIT CONTROL	- AUTO/START STOP
61	
1/2" N	PT
3 PHASE, 208-230	)/460V, 60 Hz
49" x 32"	x 48"
465	
	5 85-115 13.4 MULTIPLE UNIT CONTROL 61 1/2" N 3 PHASE, 208-230 49" x 32"





NO	TES:

- 1) COMPRESSOR UNIT MUST BE INSTALLED IN A ROOM ON A FLAT FLOOR
- 2) COMPRESSOR IS AN AIR COOLED UNIT ROOM TEMPERATURE MUST NOT EXCEED 104° F EXHAUST DUCTS OR VENTILATING FAN MUST BE INSTALLED IF ROOM TEMPERATURE EXCEEDS 104° F
- 3) PROVIDE ADEQUATE SPACE DURING INSTALLATION FOR NECESSARY MAINTENANCE AND REPAIRS ALLOW A MINIMUM OF 20" ON EACH SIDE AND 24" FROM TOP OF UNIT FROM WALLS
- 4) CARE MUST BE TAKEN TO INSURE COMPRESSOR UNIT DOES NOT INTAKE HOT AIR OR DUST
- 5) REFER TO INSTRUCTION MANUAL FOR ELECTRIC WIRING DIAGRAM
- 6) SPEC IS SUBJECT TO CHANGE WITHOUT NOTICE



3